The Mortality Consequences of Home Ownership

Flash Session: Socioeconomic Inequalities in Health, Life Expectancy, and Mortality

Casey F. Breen<sup>1</sup>

<sup>1</sup>University of California, Berkeley

April 8, 2022

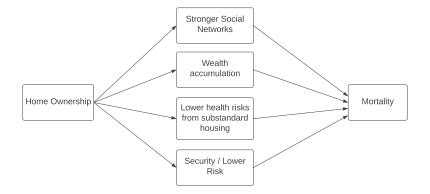


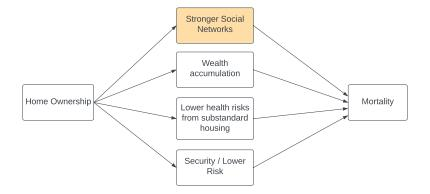
## Research Question

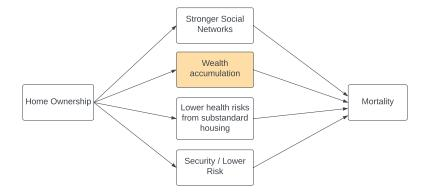
 Far from a complete understanding of how social characteristics and positionality in young adulthood contribute to later life health and longevity

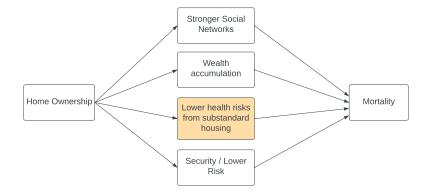
## Research Question

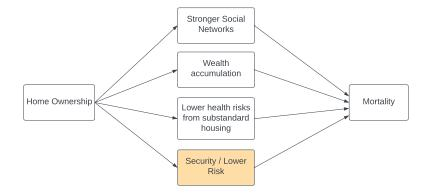
- Far from a complete understanding of how social characteristics and positionality in young adulthood contribute to later life health and longevity
- Does home ownership in young adulthood have a causal impact on later-life longevity?











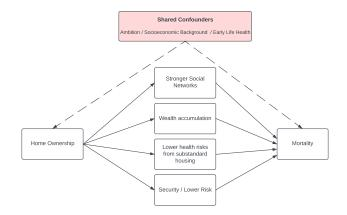


Figure: Causal pathways  $+ \mbox{ confounders between home ownership and longevity}$ 

# CenSoc-DMF Brothers (N = 38,000)

 IPUMS 1940 Full-Count Census<sup>1</sup> linked to Social Security Death Master File<sup>2</sup>

<sup>1</sup>IPUMS-USA (Ruggles et al., 2020)
<sup>2</sup>Censoc (Goldstein et al., 2021)
<sup>3</sup>Census Linking Project (Abramitzky et al., 2020)

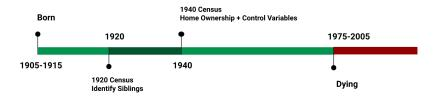
# CenSoc-DMF Brothers (N = 38,000)

- IPUMS 1940 Full-Count Census<sup>1</sup> linked to Social Security Death Master File<sup>2</sup>
- Identified brothers by linking back to IPUMS Full-Count 1920 Census<sup>3</sup>

<sup>1</sup>IPUMS-USA (Ruggles et al., 2020)
<sup>2</sup>Censoc (Goldstein et al., 2021)
<sup>3</sup>Census Linking Project (Abramitzky et al., 2020)

# CenSoc-DMF Brothers (N = 38,000)

- IPUMS 1940 Full-Count Census<sup>1</sup> linked to Social Security Death Master File<sup>2</sup>
- Identified brothers by linking back to IPUMS Full-Count 1920 Census<sup>3</sup>



#### Figure: Analytic Sample

<sup>1</sup>IPUMS-USA (Ruggles et al., 2020)

<sup>2</sup>Censoc (Goldstein et al., 2021)

<sup>3</sup>Census Linking Project (Abramitzky et al., 2020)

## Home ownership in 1940

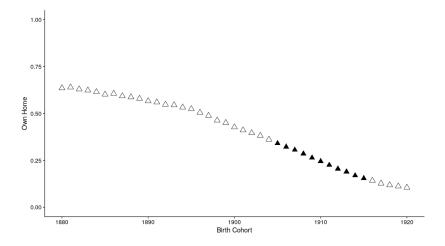


Figure: Proportion of male household heads who own their home in 1940

#### Methods

- OLS regression on age of death
- Sibling fixed effects identification strategy: control for hard-to-measure confounders (e.g., shared family background)

### Association between home ownership and longevity

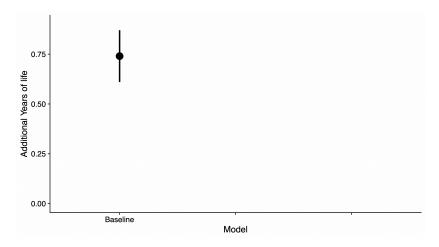


Figure: Baseline model with birth year fixed effects

### Association between home ownership and longevity

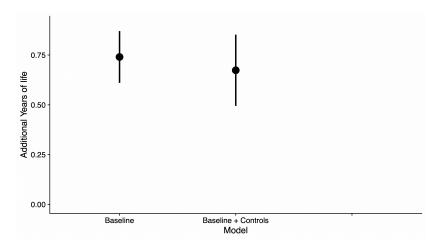


Figure: Add controls for education, race, occupation, marital status, state, and urbanicity

#### Association between home ownership and longevity

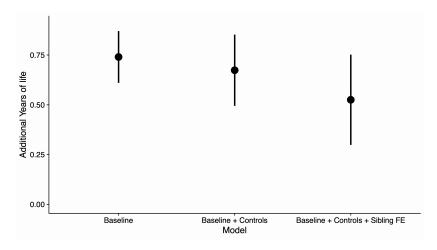


Figure: Baseline model + controls + sibling fixed effects + birth order

#### Conclusions

 Our results suggest a causal impact of home ownership in early adulthood (for men) on longevity

#### Conclusions

- Our results suggest a causal impact of home ownership in early adulthood (for men) on longevity
- The brother who owns a home lives 6 months longer

### Conclusions

- Our results suggest a causal impact of home ownership in early adulthood (for men) on longevity
- The brother who owns a home lives 6 months longer
- Policy Implications: policies that subsidize and facilitate home ownership can help mitigate mortality disparities

#### References

- Abramitzky, Ran, Leah Boustan, Katherine Eriksson, Santiago Pérez and Myera Rashid. 2020. "Census Linking Project: Version 1.0.".
- Goldstein, Joshua R., Monica Alexander, Casey F. Breen, Andrea Miranda-González, Felipe Menares, Maria Osborne and Ugur Yildrim. 2021. "CenSoc Mortality File: Version 2.0.".
- Ruggles, Steven, Sarah Flood, Ronald Goeken, Josiah Grover, Erin Meyer, Jose Pacas and Mathew Sobek. 2020. "IPUMS USA: Version 10.0 [Dataset]." *Minneapolis, MN: IPUMS. https://doi.org/10.18128/D010.V10.0.*.

## Thank You

#### Questions?

